



#### **NEED TO KNOW**

• Today is all about how God made people!

#### FREE PLAY | 15 Minutes

• Check kids into the room and personally connect with them through free play.

#### **GET READY | 5 Minutes**

- Clean up and introduce the big idea: God made me!
- Do motions to help remember today's story: Adam and Eve

#### **LARGE GROUP | 20 Minutes**

- Reinforce today's big idea and tell the story with a video and physical motions.
- Pray and worship.
- Scripture: Genesis 1-2

#### **CONNECT TIME | 15+ Minutes**

- Retell the story and ask questions.
- Personally connect with kids as they eat a snack.
- Create a self-portrait!

#### **CLEAN UP TIME | 1 Minute**

- **Begin clean up about 15 minutes into service.** The presenter will give you a 5 minute warning before Large Group starts.
- **Say:** It's clean up time! Let's all clean up as FAST we can while I count down from 10 to 1. Ready, set....go!
- Slowly countdown from 10 to 1 until kids have cleaned up toys. Then circle up on the floor, or line up at the door.

#### THE BIG IDEA | 1 Minute

- Say: Today we'll see how God made everything! Say these words after me:
   God made me!
- Lead kids and repeat "God made me" as they do the corresponding motions shown here.



#### **TELL THE STORY | 5 Minutes**

- Say and do the following prompts with kids.
  - Today we'll hear how God made me, and you! Everyone point to yourself!
  - God made our hair. Point to your hair!
  - o God made our eyes! Open and close your eyes!
  - o God made our smile! Give me a BIG smile!
  - God made YOU and ME. Point to yourself and say, "God made me!"

**Transition to Large Group:** Now let's get ready to hear about how God made everything in Large Group! Line up at the door, and let's go sit on the big carpet.

#### **WELCOME AND H.O.P.S. | 5 Minutes**

- **Say:** Hey everyone, I'm so glad to see you! Before we get started, I want you to meet my friend HOPS. She's going to show us how we can act in Kids' Club!
- Video: HOPS Share with others!
- **Say:** Does everyone have your listening on tight? Then let's get started!

#### **REVIEW GOD'S STORY | 5 Minutes**



• **(Hold up the Bible.)** This is God's story. Out of ALL the stories in the world, this is the most important. Do you know what it's called? (The Bible!) It's God's Rescue plan! It shows us how He rescued us from all the wrong things in the world.



• (Make a big round "world" with your arms) In the beginning, God made the whole world and everything in it, and it was GOOD. Let's all say, "It was good!"



• **(Pretend to swim in the water)** God made all the water in the oceans, and rivers, and lakes. Let's pretend to swim in the water!



• **(Pat the "dirt" on the ground)** God made all the dirt and trees and flowers. Let's pat the ground and feel the dirt in our hands! Now put your arms up and be a tree!



• (Pretend to fly and tweet like a bird) God made all kinds of animals, like birds! Let's pretend to flap our wings and fly like a bird!



• **(Hold up two fingers)** Then God made two people: Adam and Eve. They got to live in a beautiful garden, and walk and talk with God. And it was GOOD.



(Make a "ssss" sound and pretend to be a snake) But THEN, something very, VERY sad happened. A snake tricked Adam and Eve, and they disobeyed God. Then, all the wrong things came into the world, like sickness, and sadness and death. Show me your sad face.



(Put your hands on your heart) Even though Adam and Eve disobeyed God, God loved them anyway! He planned a great rescue so that Adam and Eve, and you and me, could be close to God again! Do you know who the Rescuer is? (Let kids say: Jesus!)

#### WORSHIP | 5 Minutes



- Say: Let's celebrate that Jesus loves us so much by worshipping him! That means we sing and dance and tell him how much we love him. Everybody stand up and sing as loud as you can!
- Music Video: Wiggle Worm
- Music Video: Robot Rock
- Say: Great job everyone! Now let's all sit down and put our hands on our laps. Reach your hands to the sky! Now Pat your hands on the ground. Great job! Now let's hear about today's special story!

#### THE BIG IDEA | 1 Minute

# God made



- Say: Today we'll see how God made everything! Say these words after me: God made me!
- Lead kids and repeat God made me" as they do the corresponding motions shown here.

#### **TELL THE STORY | 10 Minutes**

• **Say:** God made and Adam and Eve, and he also made us. He was so excited to make us because he LOVES us more than anything else. Let's watch a video and see how he made us, and why we're so special!



- Video: God's Story / God Made People
- Say: Wow, isn't that amazing? God made every single one of us, and he made us exactly the way he wanted! Let's all say that together: "God made me!" (Demonstrate with motions.)
- **Say:** God made everyone one of us special and different in our own way. Do we all look the same? (Let kids respond.) Nope, we're all a little different! That because God loves us so much, that he took extra time to design us just how we wants us.
- **Say:** The BEST part is, he made us to be like him! Everybody say, "Whoa." (Let kids respond.) Yeah, that's pretty cool. Everybody say,"I'm God's favorite!" (Let kids respond.)
- Ask: Have you all ever drawn a picture? (Let kids respond.) Let's pretend to draw a
  picture on the floor right now. (Let kids respond.) When God made us, it was like making
  the best picture that could EVER be created. He made us perfect in every way, and he
  didn't make any mistakes.
- Say: Remember, God made me! Let's all say that together: "God made me!"
   (Demonstrate with motions.)

#### PRAY AND WORSHIP | 5 Minutes



- Say: Now it's time to pray to God. When we pray, that means we talk to him, and he actually LISTENS to us, and hears our words! So let's talk to God right now. Close your eyes, and say these words after me.
- **Pray (Breaking it into small, repeatable phrases):** Dear God. We love you. Thank you for making EVERYTHING! Aaa-men!
  - **Say:** Now it's time to worship Jesus! That means we sing and dance and tell him how much we love him. Everybody stand up and sing as loud as you can!
- Music Video: Jesus Loves Me

**Transition to Connect Time:** Now we're going to go do story time in our rooms. Tip toe like a quiet little mouse and line up by your leader!

#### **SUPPLIES**

- Self portrait template (1 per kid)
- Eye stickers (2 eyes per kid)
- Markers

#### STORY TIME | 5 minutes

- Have kids sit in a circle on the carpet. One volunteer can retell the story with kids, while another volunteer prepares the snack.
- Say and do the following prompts with kids.
  - What two people did God create first? Adam and Eve!
  - God made YOU and ME. Point to yourself and say, "God made me!"
  - o Did God make you? Did God make me? Yes!
  - Did God make you special? Yes!
  - o Did God make us all exactly the same? **No.**
  - Does God love us? Yes!
- Review the Big Idea with motions: God made me!

For older kids, ask: What other things did God make? What's your favorite thing that God made?

#### **SNACK TIME | 5 minutes**



- Pass out graham crackers or goldfish, and let kids eat at tables. This is a time to personally connect with kids and find out about their day, not just focusing on the story.
- **Ask things like:** What did you do today? Who brought you to Kids' Club? What's your favorite (blank)?

#### **CREATE AND PLAY | 10+ Minutes**

- Tell kids that we're going to make a picture of someone special–US!
- Give each kid a **self-portrait template** and **2 eye stickers**. Set out **markers**.
- Remind kids that this is a picture of themselves, so they can color and decorate it to look just like them! Show them how to peel the stickers and put them on the face, and encourage them to add hair, a mouth, a nose, clothes, etc.
- At the top of the page it says "God made \_\_\_\_\_!" Fill in each kid's name in the blank, and remind them what it says! (For example, "God made Adam!"
- Keep kids engaged until parent pick up by giving them a coloring sheet or activity sheet to work on!

June 8-9, 2019

#### connect questions

Big Idea: God made me! How did God make you special?

Lacan symples


#### lesson supplies

GET READY   Played in one large group					
Item	Usage	Details	Provided by		
None					

LARGE GROUP					
Item	Usage	Details	Provided by		
Jesus Storybook Bible	1 per large group, reused	BiblesbytheCase.com	site		

CONNECT TIME						
Item	Usage	Details	Provided by			
Coloring sheet - Adam and Eve	Quantity determined by site.	8.5x11 paper, black & white, Page 7	site			
Activity sheet - Adam and Eve	Quantity determined by site.	8.5x11 paper, black & white, Page 8	site			
Markers or Crayons	Quantity determined by site		site			
Self Portrait Template	1 per kid	8.5x11 paper, color, Page 9	site			
Eye stickers	2 eyes per kid (1 pair)	Discount School Supply	KC National			

## name




Tell me about Adam and Eve. What is God's favorite creation?

Read more about prayer in Genesis 1-2!

CrossroadsKidsClub.net

## name




Tell me about creation. What did God make?

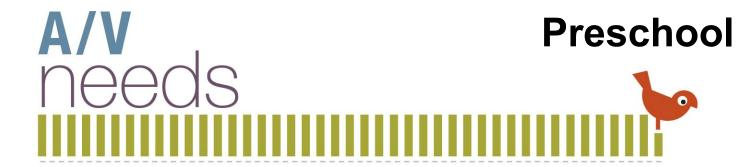
Read more about prayer in Genesis 1!

CrossroadsKidsClub.net

## **God Made**







- 1. Song slide: for when kids enter the room (All that You Need instrumental; mp3 only; can be downloaded on website)
- 2. Video: HOPS Share with others!

  Music Video: Wiggle Worm
- 3. Music Video: Robot Rock
- 4. Video: God's Story / God Made People
- 5. Music Video: Jesus Loves Me