

Twos

June 2017

DATE

Beginner's Bible (pp.7-13)

WHERE TO FIND IT

Creation

LESSON TITLE

God made the world and God made me.

MAIN POINT

schedule

This is a recommended schedule. You can adjust, but do make time for the lesson and the activity!

15 minutes Check in and play time

5 minutes Clean up toys
10 minutes Prayer/sing/snack
5 minutes Lesson/story time
10 minutes Lesson activity/craft

5 minutes Song time

10 minutes Play and clean up time

tips

For many two-year-olds, leaving their grown-up can be traumatic. To reduce the separation anxiety, be sure to welcome new kids with warmth and excitement, and introduce them to a new toy or activity as soon as they enter the room.

check-in/out

As you check in kids, be sure to ask parents if their kids are potty-trained or are working on it. And so you know - if there is an "accident" we've got some clothes available to send them home in.

Not sure where to find clothes? Call the Info Center (If you have one at your site; the number should be posted in your room.) Otherwise, you can radio the ops team for help!

large group heads up

Today we're learning that God made everything, including us! We want kids to experience wonder as they discover what it means that God created everything out of nothing! Bring the story to life by use hand motions and animal noises to illustrate what God made.





instructions

Goal: Help kids connect to God and experience his love at their own level.

Why? We want to root kids in God's identity, and there's no better time to start than now!

Tip: Keep repeating that "God made..." when talking about different objects in the lesson. Kids can recognize flowers, animals, etc. but we want them to recognize that God made those things!

small group

ACTIVITY 1 - COLORING PAGE

- As kids color their page, ask:
 - Do you know what animal this is? (The world!)
 - Who made the world and everything in it? (God!)
- Supplies needed: Coloring page, crayons

ACTIVITY 2 - GOD MADE THE FLOWERS

- Kids will discover the textures of flowers and leaves and pretend to plant them!
 - o Set out fake flowers and some play dough in front of each kid.
 - Invite kids to play with the flowers by picking them up and feeling the textures, laying them out on the table, throwing them in the air, etc.
 - Show kids how to stick the flowers into the play dough to "plant" them. They can also press them into the play dough, and well as make flowers and plants out of the play-dough.
 - As kids play, say "God made flowers!" and "God made plants!"
- Supplies needed: Fake flowers, play dough

*For rooms with no play-dough: Have kids use the flowers <u>without</u> the play dough. They can plant them on the ground, throw them in the air, or hide them around the room!

Extra time? Trace kids' hands on the back of their coloring sheet and ask them to say, "God made me!"



Twos

special notes

Here's a link to today's videos:

Creation (Twos story):

https://vimeo.com/195880734

Round and Round (Twos Creation Song):

https://vimeo.com/195880734

presenter tips

Two-year-olds have short attention spans, so redirect their attention often. Use big hand motions, fun voices, and act silly!

Pictures are a part of the lesson today; make sure you have the right pictures ahead of time.

script

Hi everybody! It's so good to see you today. I have something to share with you. This is the Bible, and it's a very special book! (Show the Bible to kids.) It's all about God, and how much he loves us! God loves me (Point to yourself.) and God loves you! (Point to kids.)

Today we're going to see how God made everything in the whole wide world! He made the dirt on the ground (*Rub your hands on the ground.*), and he made the sky, way up high (*Reach your hands up high.*)

He made all the animals too! One of those animals was a duck! Can you all make a duck sound? (Quack along with kids.) How about a cow, can you make a cow sound? (Moo along with kids.) Good job! God made all those things! Let's watch a video now about how God made EVERYTHING!

Video: Creation (Twos Story)

ENGAGE

Wow! God made everything around us! (Hold up each image as you say the following):

- He made the animals
- He made the clouds
- He made the sun
- He made the flowers
- He made you and me (Point to each kid.)

I'm so glad that God made everything, and God made us, aren't you? Let's sing along to a special song that's about all the special things God made!

Music Video: Round and Round (Twos creation song)

PRAY

Thank you God for making the world. Thank you for making us. We love you!

connect questions

What did God make?

lesson supplies

Small Group				
Item	Usage	Details	Provided by	
Markers	1 set per small group	In room	site	
Coloring Page	1 per kid	Black and white; 8.5x11; Page 5	site	
Play dough	1 handful per kid, reused		site	
Flowers	5 per kid, reused	Colorations Colorful Fabric Flowers; Item #BOUQUET OR Amazon Carykon Craft Felt Flowers	KC Central	

Large Group				
Item	Usage	Details	Provided by	
Bible	1 per room, reused	Beginner's Bible	site	
Set of four images (Animal , Cloud, Sun, Flower)	1 per room, reused	8.5x11 cardstock, color, Page 6-9	site	

ADDITIONAL NEEDS for 6/10-11 only:					
Item	Usage	Details	Provided by		
CD Give Away Info Sheet	1 per room	Info Sheet	site		
KC Volume 6 CDs	1 set of 2 CDs per kid	KC Central will provide materials. Sites will need to bundle the CDs into sets of two for this age group.	KC Central		
Rubberbands	1 per kid	Used to bundle CDs	KC Central		


SPECIAL NOTES:


Twos lessons are the same all month. Keep & reuse all lesson materials at site during this period. *with the exception of the **added** activity for 6/10-11.


name




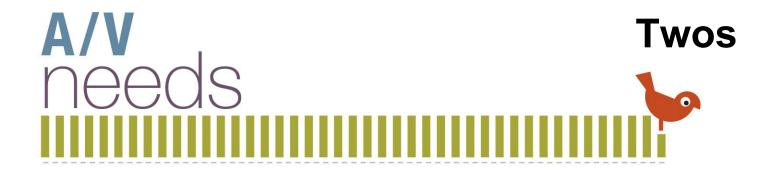
CrossroadsKidsClub.net











AV Needs - Sites using Keynote

- 1) KC Logo slide
- 2) Video: Creation (Twos story) (https://vimeo.com/195880734)
- 3) Music Video: Round and Round (Twos creation song) (https://vimeo.com/195880734)

AV Needs - Sites using DVD player

Item	Usage	Details	Provided by
Twos Creation DVD	1 per room, reused		