

Kindergarten-2nd

January 7-8, 2016

DATE

Luke 2:41-52; Ephesians 4:32

WHERE TO FIND IT

Jesus as a kid

LESSON TITLE

Jesus spent time with God.

MAIN POINT

schedule

Connect Time (15 minutes): Five minutes after the service begins, split kids into groups and begin their activity. Large Group (30 minutes): Begin 20 minutes after the service starts. Model what it looks like to be engaged in large group.

Small Group (15 minutes): Keep kids in small groups until parents arrive. If you all have extra time at the end, you can review the video and songs together.

tips

Sometimes it's easy to think of misbehaving kids as a "distraction", but try to think of it as an opportunity to connect instead! Try to spend some one-on-one time with them, and make them feel welcome and loved no matter what.

check-in/out

As kids leave, ask them what Jesus was like as a kid!

large group heads up

One reason Jesus came to earth was to show us how to live in a way that honors God. So today, we're going to look at a story that shows us what Jesus was like as a kid.





connect time

GOAL: Connect Time is all about engaging kids in an activity that allows them to connect with each other right away while simultaneously piquing their curiosity for Large Group and preparing their minds for what they're going to hear.

BEING A KID

*Break into small groups for this activity.

- Tell kids that we're going to think about what makes it so fun....to be a KID!
- On **squares of paper**, have kids write down (or draw) things they enjoy doing or things they like in general. (Things they do because they're kids, like playing on a playground, playing sports, going to school, games, being silly, drawing, dress up, etc.)
- **Collect** the squares and then shuffle them up on the floor/table. Let kids take turns getting a random square, and acting out what's written/drawn.
- If kids have trouble reading, help them out and whisper what's on the card (or what they think is on the card!).
- If you have a younger group, or don't have enough time, just let kids take turns sharing what they wrote/drew instead of acting them out.

TALK ABOUT IT

- What's your favorite part of being a kid?
- What's hard about being a kid?

Before you go to Large Group, you can ask kids how their week went. You can also remind kids of the expectations for Large Group behavior: (1) be kind, (2) listen when somebody speaks, and (3) follow the leader's instructions.





instructions

Goal: Kids will (1) compare and contrast their life as a kid to Jesus' life as a kid and (2) recognize that God wants us to act like Jesus.

Why? This is the only story we have of Jesus as a kid, but even in this short story, we can get a few ideas of ways we can follow him.

Tip: Read the instructions to the "Copycat" game ahead of time, so you're not trying to figure out how it works during small group time. Feel free to adapt it to fit your group. If you're having trouble getting it to work, there's another option printed below.

small group

REVIEW THE STORY

- 1. What's the one MAIN difference between us as kids and Jesus as a kid? (Jesus never made wrong choices; he was perfect.)
- 2. Show a **set of pictures** and ask kids to retell the story as you hold up each picture (Pictures are lettered on the back, along with the part of the story that goes with it.)
 - a. Jesus traveled with his family to celebrate a holiday (Passover).
 - b. Joseph and Mary realized Jesus was missing on their way back home, so they went back to find Jesus. They couldn't find Jesus for three days!
 - c. Finally, they found Jesus in the temple spending time with God! But when they asked him to come home, Jesus obeyed his parents.
- 3. Why is this story in the Bible? (It's important! We can follow Jesus' example, because we're kids just like he was.)
- 4. Even though Jesus loved being at the temple, what did he do when his parents found him? (He obeyed them and went back home with them.)
- 5. What ways can WE spend time with Jesus? (Let kids come up with ideas, like going to church/Kids' Club, reading the Bible, talking to Jesus, worshipping him with songs.)

MAKE IT PERSONAL

*You may want to move from the table and sit in a circle on the floor. Choose the space that works best for your group, and play the Copycat Game. Here are the rules:

- Pick one kid to put his/her head down (no peeking)!
- Without speaking, you will point to a person and that person will be the leader. (Continued on next page.)



- The person with their head down can open his/her eyes while the leader starts doing whatever they want...and you all follow as fast as you can—so fast that the person who closed his/her eyes shouldn't be able to tell who's leading.
- The person who hid his/her eyes has to figure out who's leading!
- Before you begin, do a practice round. Lead kids in a series of actions, like raising one arm, tapping your nose, stretching a leg out, standing up, twirling, sitting back down, etc. Then choose a person to hide his/her eyes and get started!
- Play a few rounds. Make sure you have time to debrief:
 - Is it hard to follow somebody or easy? Why?
 - Explain: Jesus showed us exactly what to do while he was on earth.
 Sometimes, it's hard to act exactly like he did, but our job as Jesus followers is to try! So this week, let's make him our leader: Let's act like Jesus by obeying our parents, spending time with God, etc. (refer to cards in the middle).

**If the game is too difficult for your group or you have extra time, imagine what life was like for Jesus. Let kids go in pairs and try to find and bring back ONE item that Jesus may have used (can be shoes, chairs, coats, wooden blocks, etc.). Or, send them to find two items—one Jesus would have used and one he would NOT have used. Let the other kids guess. You can send pairs one at a time or all at once. But, if you send them all at once, tell them it's a race to see who can get back most quickly—that way, they don't get too distracted by toys and games in the room!

Extra time? Do a **coloring sheet.** Then, give each kid another piece of paper: Have them draw or write one way THEY want to act like Jesus by obeying or spending time with God this week.



Kindergarten-2nd

special notes

Today's lesson is designed to help kids RELATE to Jesus, since Jesus is a kid in this story! Hopefully, that will help them realize that they can act like him by obeying their parents and spending time with God.

presenter tips

Here's a link to today's video:

Ask Shrimpola: Jesus as a kid https://vimeo.com/19299804

script

WELCOME AND INTRO

Main Goal: Review Connect Time and introduce the lesson.

Notes:

*Click to play intro music.

- Say: Hey everybody! Welcome to Kids' Club. It's so great to see you again! We haven't had church for a couple weeks; did you have a good break? (Let kids respond.) Me too!
- Ask: You guys just talked about what it's like to be a kid, so let's hear about it! What are some of your favorite parts of being a kid? (Let kids respond.) Those all sound really fun. When I was a kid, I loved to...(Give a personal example of something you loved to do when you were a kid.)
- Ask: Let's watch a movie clip of some guys playing around in a giant toy store, almost as if they were little kids. As you watch, decide if YOU would have fun doing what they do!
- Video: Big Movie Clip / Playing the Piano
- Say: I would LOVE to play on a giant piano like that, how about you? (Let kids respond.) Yeah, we all love to do fun stuff. How about Jesus...was he ever a kid, like you guys? (Let kids respond.) Yep, he sure was. Do you think he liked to play around and have fun, too? (Let kids respond.) I bet so.
- Say: Today we're going to talk about a story in the Bible where we get to see what Jesus was like when he was young. And it's the ONLY time in the Bible that we get to hear about him as a kid, so it must be a pretty important story!



JESUS AS A KID

Main Goal: Understand that Jesus was a kid, just like us!

Notes:

JESUS TRAVELS WITH HIS FAMILY

Main Goal: See how Jesus spent time with his family, and they took a really long trip to Jerusalem!

Notes:

- Say: First, let's watch a video and see what Jesus would have been like when he was young. As you watch, try to figure out how Jesus was like you as a kid!
- Video: Ask Shrimpola / Jesus as a kid
- Ask: So what did we learn from Shrimpola? What was
 Jesus like when he was young? (Let kids respond with
 different examples.) Yes, he probably cried, ate, slept,
 walked and played! Things that we all do as we grow up.
- Say: In fact, there was really just ONE major difference...can anybody guess what that was? (Let kids respond.) Yeah, Jesus never, EVER made a bad choice. He was human...like us, but at the same time he was God, which means he was—and is—perfect. So we can follow EVERYTHING he did on earth...because every choice he made was a good one!
- Say: The only story about Jesus as a kid that the Bible tells us is about is the time Jesus was 12 years old and took a trip with his family to celebrate Passover. That's a special holiday to celebrate what God has done for us. Have any of you guys taken a trip with your family? Maybe to visit relatives for Christmas or Thanksgiving? (Let kids respond.) That's what Jesus was about to do in this story!
- Say: He didn't travel in a car or on a plane, like you and I travel. It looked pretty different. Let's watch a short video to show us what it was like.
- Video: Context / Travel
- Say: Wow, that looks pretty rough, doesn't it? It would have taken DAYS to get somewhere! (Show picture of Jesus on a journey.) So Jesus and his family traveled on a journey that would last at least a few days, if not longer. He traveled with other friends or family members, maybe brothers and sisters and aunts and uncles and cousins. They were going to a town called Jerusalem. Can you say, Jerusalem? (Let kids respond.)
- Say: Everything was going great until the end of the trip. See, Mary and Joseph, Jesus' parents, left to go back home...and since there were so many people traveling, they didn't notice Jesus was missing! They thought he was just walking a little farther back, with his cousins or friends.



JESUS IS LEFT IN JERUSALEM

Main Goal: See how Jesus ends up lost, and understand how worried his parents were.

Notes:

MARY AND JOSEPH FIND JESUS

Main Goal: Understand that Jesus was safe and safe at the temple, and even though he wanted to stay, he obeyed his parents instead.

Notes:

- (Image: Mary and Joseph look for Jesus.) But when they started looking for him, they couldn't find him! Everybody say, "Oh no!" (Let kids say: oh no! Act really worried, etc.) Pretty soon they realized Jesus wasn't there!
- Say: The problem was, they couldn't just turn their car around and go get Jesus. They had to walk, like on the video, back to Jerusalem. And remember, they had already been walking for a day. So Jesus, who was just a kid, would be all alone for at LEAST two days.
- Say: The Bible tells us that Mary and Joseph searched for Jesus for three days! But then, finally, they found him. Any guesses where they found him? (Let kids respond.)
- (Image: Jesus at the temple.) Yep, they found Jesus in the temple, which is like a church. He was spending time asking the teachers questions--and everybody was amazed at how much he understood about God!
- Say: But guess what? Jesus didn't want to leave. He wanted to keep spending time in church, in God's house! Have you guys ever wanted to stay somewhere longer, but your parents said you had to leave? (Let kids respond.)
- Say: Jesus' parents said he had to go home, and he knew he needed to obey his parents. And, remember, Jesus never made a wrong choice. So what do you think he did? (Let kids say: he obeyed.) Let's find out in this verse.
- SLIDE: Luke 5:52 Then he went back to Nazareth with them, and he obeyed them. ... Jesus became wiser and stronger. He also became more and more pleasing to God and to people.
- Say: Yep, Jesus obeyed! And you know what? That's the
 last thing we know about Jesus until he grows up, which
 makes this story pretty important! And since we get to see
 what Jesus was like as a kid, that means we can try to act
 like Jesus too.
- Say: So, can you guys spend time with God too, as kids? (Let kids respond.) Of course you can! Can you spend time with God... When you come to Kids' Club? (Yes!) When you sing songs and worship? (Yes!) When you're at home? (Yes!) When you read the Bible? (Yes!) When you're with friends? (Yes!)



RESPONSE TIME

Main Goal: Give kids a chance to actively respond to what they've heard today.

• Say: We can spend time with God in so many ways, just like Jesus did! Right now, think about one place you could spend time with God this week. Maybe somewhere that you don't normally talk to him, like school, or when you play outside! This week, I'm going to spend time with God...(Share a place or time that you're personally going to spend time with God this week.) Okay, everybody got it in your head? (Give kids a few more moments of silence.) Alright, now let's pray to God and spend time with him!

PRAYER AND WORSHIP

Main Goal: Close the lesson with prayer and worship.

- Pray: Dear God, thank you for sending Jesus to be our rescuer. We're so glad that we can be like him, and spend time with you. We love you, amen!
- Set up worship: Now it's time to celebrate! Everyone stand up and let's sing and dance!
- Music Video: You Come in a Hurry
- Music Video: Do Like You Do

Dismiss kids to small groups.



Kindergarten-2nd

January 7/8, 2017



connect questions

Tell me about Jesus as a kid. How did Jesus spend time with God?

lesson supplies

Connect Time					
Item	Usage	Details	Provided by		
Markers	1 set per group, reused		KC Central		
Quarter sheets of white paper	3 per kid		KC Central		


Small Group					
Item	Usage	Details	Provided by		
Coloring Page- Jesus at the Temple	1 per kid	Page 10, white paper	site		
Markers	1 set per group, reused		site		
Bible	1 per group, reused		site		
Set of 3 Story Cards	1 set per group, reused	Pages 11-16, white cardstock, color, double sided	site		
White Paper	1 per kid	8x11 white copy paper	site		

Large Group					
Item	Usage	Details	Provided by		
Bible	1 per large group, reused	Adventure Bible for Early (or Younger) Readers	site		

name




CrossroadsKidsClub.net



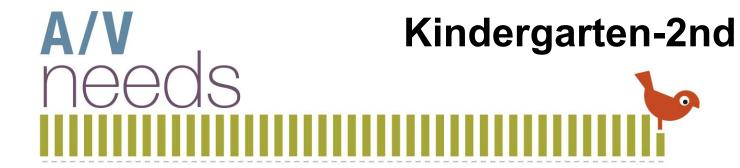
A) Jesus traveled with his family to celebrate a holiday (Passover).



couldn't find Jesus for three days! so they went back to find Jesus. They was missing on their way back home, B) Joseph and Mary realized Jesus



temple spending time with God! But Jesus obeyed his parents. when they asked him to come home, C) Finally, they found Jesus in the



- 1. song slide: for when kids enter the room (All that You Need instrumental; mp3 only; can be downloaded on website)
- 2. Video: Big Move Clip / Playing the Piano (0:00-2:14; https://www.youtube.com/watch?v=CF7-rz9nIn4)
- 3. Video: Ask Shrimpola / Jesus as a kid (https://vimeo.com/19299804)
- 4. Video: Context / Travel (https://vimeo.com/66660584)
- 5. Image: Mary and Joseph look for Jesus
- 6. Image: Jesus at the temple
- 7. SLIDE: Luke 5:52 Then he went back to Nazareth with them, and he obeyed them. ... Jesus became wiser and stronger. He also became more and more pleasing to God and to people.
- 8. Music Video: You Come in a Hurry (https://vimeo.com/185495000)
- 9. Music Video: Do Like You Do (https://vimeo.com/168067671)